

VEHICLE OVERVIEW





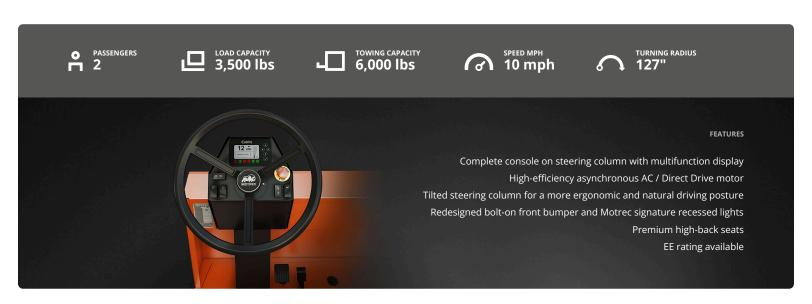
Everything a burden carrier should be.

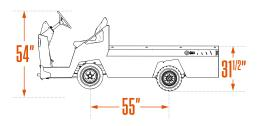
The MC-480 has long been the ruler of rugged, reliable burden carriers. On top of boasting a smart modular design, an all-steel unibody and advanced engineering, this high-efficiency AC vehicle offers a roomier and more ergonomic driver compartment to make long shifts more comfortable and productive. If you need a do-it-all vehicle that's strong, safe and easy to operate, you can't beat the MC-480 – or its unlimited configurations and 3-year warranty. EE rating available.

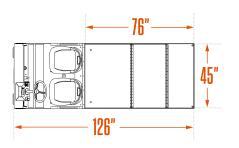


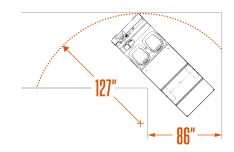
Burden Carriers, Personnel Carriers

Other Models: 48V, 36V, 36V LD, 48V LD, 48V HD









Dimensions

VEHICLE		
Height	54"	1,372 mm
Length	126"	3,200 mm
Width	45"	1,143 mm
Wheel Base	56"	1,422 mm
Ground Clearance	6"	152 mm
DECK		
Height	31"	787 mm
Width	45"	1,143 mm
Length	76"	1,930 mm
UNIT WEIGHT		
UNIT WEIGHT With Batteries	1,576 lbs	715 kg
	1,576 lbs 1,325 lbs	715 kg 601 kg
With Batteries		-
With Batteries Without Batteries		-
With Batteries Without Batteries BATTERIES	1,325 lbs	601 kg
With Batteries Without Batteries BATTERIES Height	1,325 lbs n/a	601 kg
With Batteries Without Batteries BATTERIES Height Length	1,325 lbs n/a n/a	n/a n/a

Performances

VEHICLE

Passengers	2	
Load Capacity	3,500 lbs	1,588 kg
Tow Capacity	6,000 lbs	2,722 kg
Drawbar Pull - Normal	350 lbs	1,557 N
Drawbar Pull - Ultimate	1,050 lbs	4,671 N
Speed MPH	10 mph	16 km/h
Turning Radius	127"	3,226 mm

Specifications and standard equipment are subject to change without notice.

FAIRCHILD E Q U I P M E N T

Specifications

Motor	Brushless AC motor, 15 HP Max (9 HP Continuous)
Controller	AC Electronic speed controller
Drive Axle	Helical gear differential
Brakes	Rear hydraulic drum brakes, electromagnet parking brake with manual hand release, regenerative braking
Wheels	5.7x8 LRD pneumatic tires
Transmission	Direct Drive
Suspension	Dual leaf springs on front and rear
Starter	n/a
Clutch	n/a
Engine	n/a
ENERGY	
Voltage	48 Volt
Battery	48V-120Ah Lithium-ion 6.2Kwh or 48V-180Al Lithium-ion 9.3Kwh or 48V-360Ah Lithium-ic 18,6kwh
Charger	48V High-frequency on-board charger 1.2Kw or 3.6Kwh
Alternator	n/a
Fuel	n/a
CHASSIS	
Body	All-steel unibody construction. Powder Coat

Color Lights	Security orange or federal yellow LED dual headlights & tail/brake lights, dual back-up lights
OPERATOR COMPARTMENT	
Steering	Automotive steering wheel, tilted steering column
Seats	Two premium seats on slide adjusters
Indicators	Multifunction display including speedometer, battery state of charge, hour meter, odometer and fault warnings. Password-protected parameters and monitoring capability.
Safety	Deadman seat switch, reverse alarm, horn, automatic parking brake
Accessories	Console on steering column, bolt-on front bumper, DC/DC converter to equalize battery cells, LED charge indicator

Standards

Conforms to requirements for type E, UL 583, ANSI B56.9





POPULAR OPTIONS

With unlimited configurations, we make customization quick, easy and affordable.

Hitches

360-086 Clevis type hitch with safety spring

Safety Features

360-026BSL02 Blue safety light on front cowl
360-026-AC Pole mounted strobe light

Seats

360-049 Seat belts, retractable, two passengers

Wheels

MC480-WHEELS09 Solid softy rubber wheels

The list above shows the most popular options for this vehicle. More options are available. To learn more about the MC - 480 - Lithium options, please contact your representative. Options, specifications and standard equipment are subject to change without notice.



