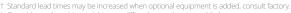


SJ60 AJ+ ARTICULATING ROOMS





- EASYDRIVE™ Direction sensing drive and steer controls
- SPEEDYREACH™ Negative boom angle capability
- SKYRISER™ True vertical rise
- AXLDRIVE™ Axle-based 4WD system
- Operator controlled locking rear differential and limited slip front differential
- Oscillating steer axle
- Drivable at full height
- 40% Gradeability
- Wet disc SAHR brakes (front and rear axle)
- Dual module control system with SKYCODED™ color coded and numbered wiring
- Kubota D1305 Tier 4F diesel engine
- Swing up cowlings for easy access
- Lockable power disconnect switch
- Proportional controls
- 660 / 1,000 lbs Dual Capacity
- 36 x 96" Platform
- Bolt-in platform railing system
- Lanyard attachment points
- Tri-entry sliding mid rails
- Secondary Guarding Electrical (SGE)
- Overload sensing system
- 110V AC Outlet on platform with GFI
- Tilt alarm (5.0° x 5.0°) with drive and lift cut-out
- Single point emergency lowering
- Hourmeter
- Operator horn
- All motion alarm
- 360° Continuous turret rotation
- Tie down/lifting lugs
- Grip lug foam-filled tires
- Telematics ready
- 2 Year Gold Leaf Warranty (5 year structural warranty)



[‡] Capacities and machine weights may differ when options are added.







- 16% weight reduction
- Truck based fuel savings



- 3% reduction in engine noise (excl. alarms)
- White noise alarm optional



- 90% recyclable (by weight)
- Bio-degradeable oil Environmentally friendly and reduced clean-up costs - optional



- Up to 68% reduction in fuel compared to engine used in previous model
- Emission compliant Tier 4F
- HVO compatible Up to 85% CO2 & NOX saving compared to diesel



Telematics - Remote diagnostics reduces site visits (operational carbon foot print)





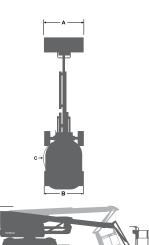
SJ60 AJ+ ARTICULATING BOOMS

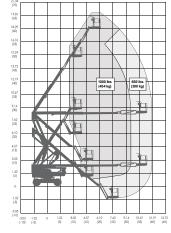
| Dimensions | SJ60 AJ+ |
|-------------------------|---------------------------|
| Work Height | 66' (20.11 m) |
| Platform Height | 60' (18.29 m) |
| Horizontal Reach | 37' 11" (11.56 m) |
| Up and Over Height | 27' 2" (8.31 m) |
| A Platform Size | 36" x 96" (0.91 x 2.44 m) |
| B Stowed Width | 8' (2.44 m) |
| C Tailswing | 2' (0.61 m) |
| D Stowed Height | 8' 4" (2.54 m) |
| E Transportation Height | 9' 2" (2.79 m) |
| F Stowed Length | 28' 2" (8.59 m) |
| G Transportation Length | 21' 8" (6.60 m) |
| H Wheelbase | 8' (2.44 m) |
| I Ground Clearance | 13" (0.33 m) |
| Specifications | 8 160 V I+ |

| Specifications | SJ60 AJ+ |
|-------------------------------------|----------------------------------|
| Rotation | 360° Continuous |
| Platform Rotation | 170° |
| Jib Length | 5' (1.52 m) |
| Jib Range +/- | +65° / -60° |
| Weight | 18,865 lbs (8,557 kg) |
| Gradeability | 40% |
| Turning Radius (Inside) | 7' 3" (2.21 m) |
| Turning Radius (Outside) | 17' 5" (5.31 m) |
| Axle Oscillation | 4" (10.16 cm) |
| Drive Speed (High speed) | 2.5 mph (4.0 km/h) |
| Capacity | 660 / 1,000 lbs (300 / 454 kg) |
| Maximum Wind Speed | 28 mph (12.5 m/s) |
| Personnel Rating at Max Wind Rating | 2/3 |
| Tire Type | Foam-Filled |
| Tire Size | 14 x 610 |
| Diesel Engine | Kubota D1305 - 24.8 HP (18.5 KW) |
| Fuel Tank Capacity | 30.4 gal. (115L) |
| Hydraulic Reservoir | 30.4 gal. (115L) |



(844) 432-4724 fairchildequipment.com





SJ60 AJ+ WORKING ENVELOPE

ACCESSORIES

- Pipe rack
- Glazier kit
- Tool caddy

OPTIONS

- Kubota WG972 dual fuel engine
- Extra propane tank and bracket (dual fuel only)
- Flashing light
- 36 x 72" Platform
- Side spring hinged entry gate
- Auxiliary top rail (36 x 96" platform only)
- 3.5 kW generator
- Welder ready package

(Includes 7.5 kW generator, 3-phase power connection in platform, and welder mount)

■ Welder package

(Includes 7.5 kW generator, 3-phase power connection in platform, welder mount, and Lincoln V275-S welder)

■ Cold weather start kit*

*Recommended for regions where average monthly low temperatures can reach 14°F / -10°C (Includes cold start engine oil, battery blanket, and hydraulic tank heater)

Arctic weather package*

*Recommended for regions where average monthly low temperatures can reach -0.4°F / -18°C (Includes arctic engine oil, battery blanket, hydraulic tank heater, block heater, arctic hydraulic oil, and arctic gear oil in the axles and swing drive. Glow plugs, arctic hydraulic hoses (all), arctic platform rotator and oversized foot switch cover are also included (standard equipment).)

- Control box cover
- Diesel scrubber for tier 4 final engine
- Positive air shut-off valve (diesel only)
- Bio oil
- Non destructive testing
- Grip lug foam-filled non marking tires
- ELEVATE telematics

