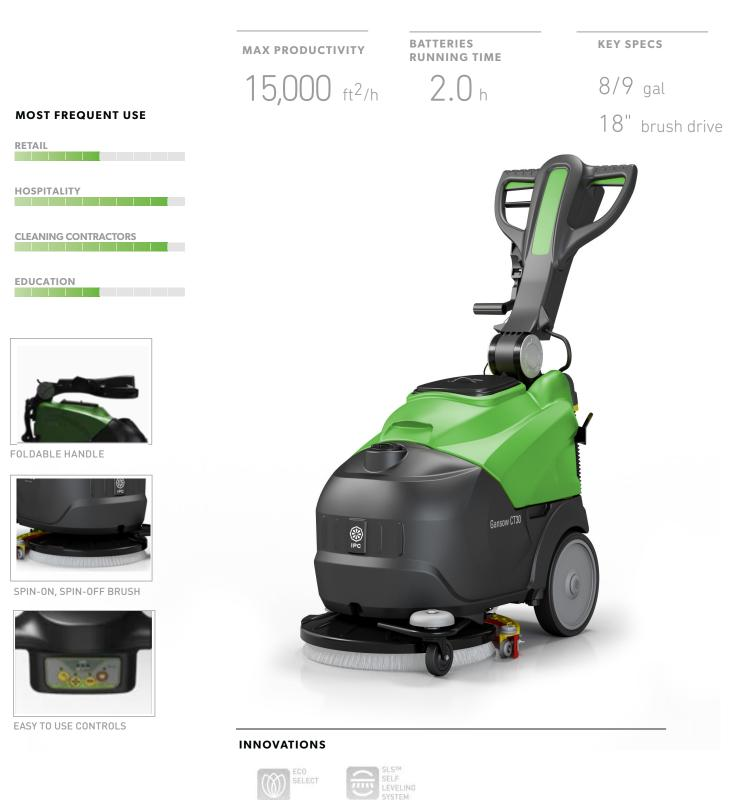


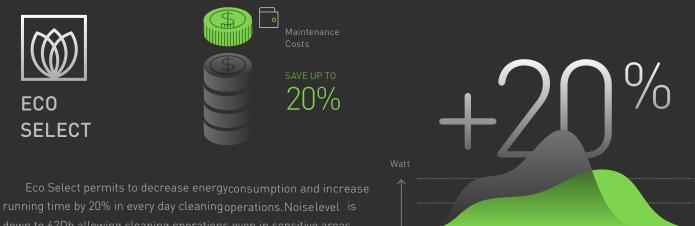
AUTOMATIC SCRUBBERS - WALK BEHIND




CT30

The CT30 is a compact machine with high productivity. With its 18 in cleaning path, it can clean up to 15,000 square feet an hour and still have the ability to reach into tight, congested spaces.





down to 62Db allowing cleaning operations even in sensitive areas. Programmed maintenance is longer with consequent cost reduction.





FOLDABLE HANDLE

The adjustable multi-position handle on CT30 allows many applications with maximum comfort to the operator, even in narrow areas.





Other Features

- Brush replacement without tools
- Squeegee blades can be used on four sides before needing replacements
- Easy access to internal compartments
- Tanks and surrounding body in high density polythylene
- Oil bath reduction gear box

- Brush head and squeegee system designed to absorb harsh impact
- Panel control switches protected against water and humidity
- Central Flow System
- Great maneuverability due to optimum weight distribution

CT30 TECHNICAL SPECIFICATIONS

CT30 BATTERY BRUSH DRIVE

Code		CT30B
PRODUCTIVITY		
Max theoretical productivity	ft²/h - m²	15,000/ 1,670 m²
Squeegee width	in/mm	22 in/ 450 mm
Cleaning path	in/mm	18 in/ 450 mm
Water tank capacity	Gal/ l	8/9 gal/ 28/30 l
Max running time	min	120
Voltage	V-Ah	24V (2x12) AGM
Installed power	W	550
Max Speed		2.2 mph/ 3.5 kph
Brush pressure	lbs/ kg	46 lbs/ 21 kg
Weight	lbs/ kg	205 lbs/ 93 kg
Dimensions	in	38 x 22 x 48 in

AVAILABLE ACCESSORIES



(844) 432-4724 fairchildequipment.com



IPC Eagle Corporation 12450 Oliver Ave S Burnsville, MN 55337

800-486-2775 info@ipceagle.com